



ESTATETM

I N N O V A T I N G

Jonfort

For those who desire more flexibility in styling their residential or commercial drapery applications, Estate[™] Traversing Rods are the most innovative solution. Excellence in functionality is showcased in each thoughtfully designed element that accommodates a variety of solutions to areas of particular concern. Your remarkable styling possibilities can finally be brought to life with our ingenious customizable Estate[™] design solutions.

CONTENTS

- 01\ Overview & Benefits
- 03\ Mounting Options
- 05\ Buckingham[®]
- 07\ Designer Metals™
- 09\ Wood Trends™
- 11\ Chroma
- 13\ Varia
- 15\ Briza[™] Motorization
- 17\ Components
- 19\ In the Details

OVERVIEW & BENEFITS

Why Estate[™]?

The Estate[™] Rod Collections are the flagship of the Kirsch[®] Decorative Drapery Hardware product lines. Estate[™] rods are decorative, 1¾ inch or 2 inch traversing drapery rods with wheeled carriers that are designed to carry today's heavier draperies. Having set the interior design standard for decades, each of the Estate[™] collections are characterized by inspired finials, premium finishes and precision engineered components. Buckingham[®], Designer Metals[™], Wood Trends[™], Varia and Chroma Collections are featured in countless luxury venues and designer homes throughout the world.

Benefits & Features

Briza[™] Motorization

- Easy to use
- Quiet, powerful motor
- Pleated or Ripplefold[™] drapery heading styles
- Available on Estate[™] Rods or Architrac[®] Series 94001 only
- For more information on Briza™ Motorization see page 24

Ripplefold™

- Panels can be pressed flat, yet fall into folds
- Headings are suspended under the track
- No hooks or pins to install
- Stack back space is less than conventional Pleated draperies
- Draperies snap on and off carriers for easy installation
- Interior drapery appearance is identical to exterior-facing drapery appearance

Pleated

- Can be used with most track systems using slip-in or pin-on hooks
- Headings can be suspended under the track or over the face of the track to conceal hardware
- A popular drapery heading style
- Four carriers per foot is standard, additional carriers or rings can be ordered if necessary

Estate[™] at a Glance

To help determine which system is right for your project, use the guideline below to select the best fit. For more detailed information about each track, please visit our resource library at kirsch.com.

ESTATE [™] SERIES	BUCKINGHAM®	D E S I G N E R M E T A L S ™	WOOD TRENDS [™]	V A R I A N E W	C H R O M A		
What is your preferred size?							
1¾ inch	٠	٠	•				
2 inch	٠	٠	٥	٠	٠		
What is your preferred Draw	type?						
Cord Draw	٠	٠	٠	٠	٠		
Hand Baton Draw	٠	٠	٠	٠	٠		
Briza™ Motorized	٠	٠	٠	٠	٠		
What is the preferred Drapery Heading type?							
Pleated	٥	•	۰	•	۰		
Ripplefold™	٠	٠	۰	۰	٠		
What is your mounting location?							
Ceiling Mount*	٠	•	۰	٠	٠		
Wall Mount	٠	٠	٥	٠	٠		
What is your preferred look?							
With rings	٠	•					
Without rings	٠	٠	•	٠	٠		

* Finial choices may be limited for ceiling mounted Estate[™] Rods.

Estate[™] Rod with Standard Hand/Baton Draw & Cord

DRAW	MINIMUM TRACK LENGTH	MAXIMUM TRACK LENGTH	MAXIMUM FABRIC WEIGHT	LBS. PER FOOT
ONE-WAY	18"	16'	64 LBS.	4 LBS.
TWO-WAY	18"	16'	64 LBS.	4 LBS.

$\mathsf{Estate}^{{}^{\scriptscriptstyle\mathsf{M}}} \operatorname{Rod} \mathsf{with} \operatorname{Briza}^{{}^{\scriptscriptstyle\mathsf{M}}} \operatorname{Motorization}$

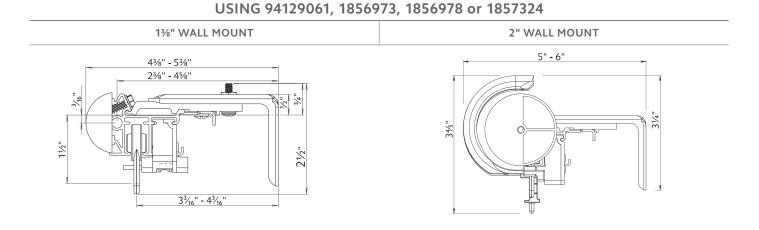
DRAW	MINIMUM TRACK LENGTH	MAXIMUM TRACK LENGTH	MAXIMUM FABRIC WEIGHT	LBS. PER FOOT
ONE-WAY	18"	16'	100 LBS.	6.25 LBS.
TWO-WAY	18"	16'	100 LBS.	6.25 LBS.

MOUNTING OPTIONS

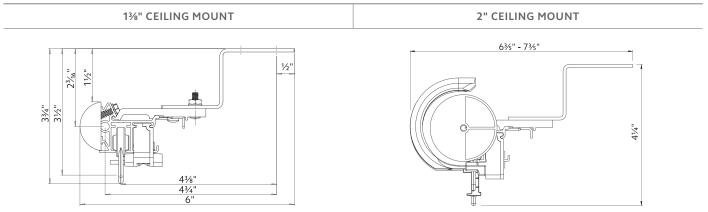
Bracket Spacing

Place bracket at each end, place next bracket a maximum of 24" from first, then place remaining brackets at 48" intervals over the remainder of the track. Spacing may need to be shortened for heavier draperies. All mounting options are compatible with our Briza[™] Motorization.

 \cap Ω -0 Ω 48 48" 48' 24'



USING 94130xxx and 1796061

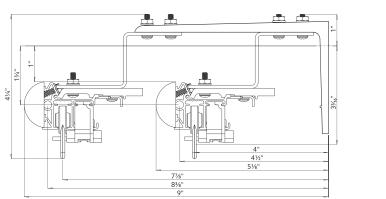


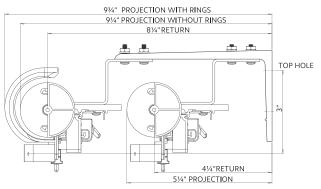
USING 94125xxx, 1796061 and 94130xxx

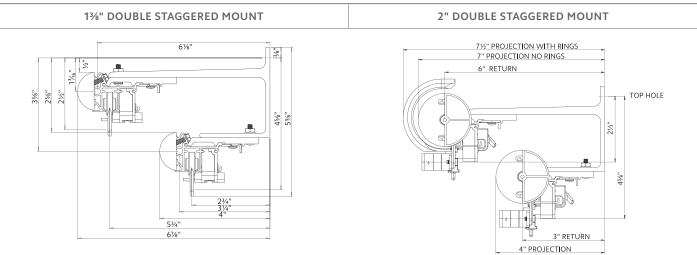




2" DOUBLE MOUNT

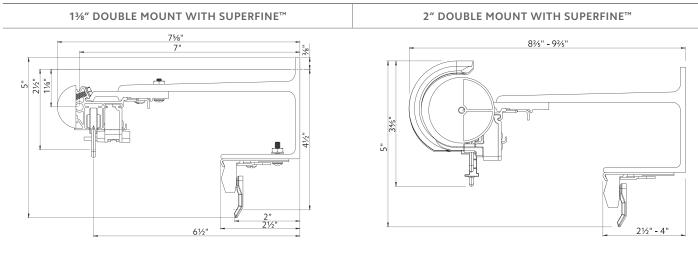






USING 71132xxx and 94130xxx

USING 71132xxx and 94130xxx

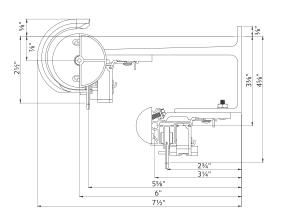


USING 94125xxx, 1796061 and 94130xxx

2" & 1%" DOUBLE MOUNT

USING 71132xxx and 94130xxx

2" & 1%" DOUBLE STAGGERED MOUNT




BUCKINGHAM®


Available Sizes



Available Draw Types



Available Colors



Aged Gold

Shimmer

12

2" ESTATE[™] ROD WITH SLIDES Sterling shown. Custom sizes only. Available in all colors.

2" ESTATE[™] ROD WITH RIPPLEFOLD[™] Venetian shown. Custom sizes only. Available in all colors.

1%" ESTATE[™] ROD WITH RIPPLEFOLD[™] Ornate shown. Custom sizes only. Available in all colors.




DESIGNER METALS^{**}


Available Sizes



Available Draw Types



Available Colors



Caramel



Brushed Bronze

2" ESTATE[™] ROD WITH RINGS

Polished Nickel shown. Custom sizes only. Available in 2". Available in all colors. Additional rings sold separately. Select finishes are color coordinated. Refer to price guide for details.

2" ESTATE[™] ROD

WITH SLIDES Black shown. Custom sizes only. Available in 1¾", 2". Available in all colors. Select finishes are color coordinated. Refer to price guide for details.

1¾" ESTATE[™] ROD WITH SLIDES Antique Silver shown.

Custom sizes only. Available in 1¾", 2". Available in all colors. Select finishes are color coordinated. Refer to price guide for details.

2" ESTATE[™] ROD

WITH RIPPLEFOLD[™] Gilded Bronze shown. Custom sizes only. Available in 1¾", 2". Available in all colors. Select finishes are color coordinated. Refer to price guide for details.



ESTATE[™] KEYSTONES

Gilded Bronze shown. Available in 1%", 2". Available in all colors. Select finishes are color coordinated. Refer to price guide for details.




WOOD TRENDS^{**}

Available Sizes



Available Draw Types



Available Colors






Mahogany



WOOD TRENDS[™] 2" ESTATE[™] ROD WITH SLIDES Dark Chocolate shown. Custom sizes only. Available in all colors.

WOOD TRENDS[™] 2" ESTATE[™] ROD WITH RIPPLEFOLD[™] Truffle shown. Custom sizes only. Available in all colors.




CHROMA

Available Sizes



Available Draw Types



Available Colors



CHROMA 2" ESTATE[™] ROD WITH SLIDES Smudge shown. Custom sizes only. Available in all colors.

CHROMA 2" ESTATE™ ROD WITH RIPPLEFOLD™ Citron shown. Custom sizes only. Available in all colors.

CHROMA 2" ESTATE™ ROD WITH SLIDES Cayman shown. Custom sizes only. Available in all colors.








VARIA

Available Sizes



Available Draw Types



Available Colors



Pure Gold



Pure Silver




Hem Thames



Hem Tetons



Hem Ashland



Flock Cotton 2



Connection Mini Pure



Connection Mini Gray



Hint Spotted



Fray Baltic



Fray Smoke



Strand White



		CH*
you	DRAFERT MAN	
pas	sword (6 or more caracters)	got password?
	SIGN IN	
	CREATE ACCOUNT	

VARIA 2" ESTATE™ ROD WITH SLIDES & BRIZA™ MOTORIZATION

> Shown in Hem Thames Custom sizes only.

NEO SMART Controller App

Connect your Briza™ motor to your smart home with the Briza™ Neo Smart Controller for the ultimate control in creating your smart home.

BRIZATM MOTORIZATION

Motorization System

- Soft start/stop & manual operation
- Tug feature; when drapery is pulled the motor will traverse the drapery
- Automatic limits on end stop
- Favorite/intermediate position available
- Dry contact for external control
- Radio technology
- Setting with buttons on motor unit

- Setting with external dry contact switch
- LED Indicators
- One-Way and Two-Way Draw
- Pleated
- Ripplefold[™]
- Neo Smart Controller for easy installation with third party home systems

Additional Information

SIDE VIEW	FRONT VIEW	BOTTOM VIEW	MOTORIZED TRACK FEATURES	BRIZA™ MOUNT
		TRACK 2.87in 73mm	Power Supply	24 VDC (AC adapter for 110-24v)
		12.6in 320mm	Amperage	1500 mA
			Average Linear Speed	7.8 inches/sec
			Power Consumption	40 watts
			Torque	1.2Nm
			Power Cable Length	9 feet
			Certifications	CE
			Max Track Length	Estate™ – 16ft Architrac® 94001 – 20ft
			Max. Load	100 lbs
	· · · ·			



BRIZATM MOTORIZATION

Component Overview

ITEM	PRODUCT NUMBER & FINISH	DESCRIPTION	ITEM	PRODUCT NUMBER & FINISH	DESCRIPTION
	84500025 White	Drapery Motor BTE DC 24v	NEW	84513025 White	Briza™ Neo Smart Controller
	84501025 White 84501059 Black 84501061 Gray 84501064 Bronze	Drapery Motor Head Adapter Right Hand Wall Mount	NEW	84509061	Adjustable Pulley Right
	84502025 White 84502059 Black 84502061 Gray 84502064 Bronze	Drapery Motor Head Adapter Left Hand Wall Mount	NEW	84508061	Adjustable Pulley Left
	84503025 White 84503059 Black	Drapery Motor Master Carrier Adapter	NEW	84523000	Briza™ Estate™ Motor Head Adapter Somfy® Right
	84504025 White	Drapery Motor Belt Connector Front	NEW	84524000	Briza™ Estate™ Motor Head Adapter Somfy® Left
	84505025 White	Drapery Motor Belt Connector Back	NEW	84525059 Black 84525064 Bronze 84525061 Gray 84525025 White	Drapery Motor Head Adapter Right Ceiling Mount
	84506025 White	Drapery Motor Belt Connector Clip	NEW	84526059 Black 84526064 Bronze 84526061 Gray 84526025 White	Drapery Motor Head Adapter Left Ceiling Mount
	84510000	Motor Belt	NEW	84527000	Briza™ Architrac® Series 94001 Motor Head Adapter Somfy® Right
0000	84511025 White	Remote Control 5 Channels	New	84528000	Briza™ Architrac® Series 94001 Motor Head Adapter Somfy® Left
	84512025 White	DC Adapter 24v			



IN THE DETAILS

All together

Color coordinated components are used for a style that looks just as effortless as it is to operate our premium Estate[™] rods.

Carriers

16mm Carriers



White

86700025



Gray

. 86700061



Bronze 86700064

Ripplefold[™] Pendants

Black

82001059

Black

86700059



White

82001025



Grav

82001061

Bronze 82001064

25mm Carriers

Compatible with Buckingham[®] Estate[™] Rings for pinch pleat only.



White 9680025

Ripplefold[™] Wheeled Carriers





White 60% Fullness 82060025 80% Fullness 82080025 100% Fullness 82100025 120% Fullness 82120025

Black 60% Fullness 80% Fullness 100% Fullness 120% Fullness

Rings

Buckingham[®] Estate[™] Rings

























Ash 5530752

Old World Cottage White White 5530751 1831353

Aged Shimmer Gold 5530701 5530855

Ornate 1831356

Rustic Venetian

Slate

New

Dark 5530856

Black Mocha

Napoleon 1831355





Polished

1831401

Nickel









Caramel 1831392











1831357

Tortoise 5530700

Walnut













Satin Nickel 1831399

Antique Silver 1831400

Oil Rubbed Black Bronze 1831396 1831393

Brushed Gilded Bronze Bronze 1831397 1831398

1831354

Mahogany 5530857







Brackets

Ceiling Bracket

For use when mounting on the ceiling is needed. Please note depth allowed for finial styles. Part 94130XXX to be used in conjunction with part 1796061 for ceiling mount.



Standard Wall Bracket

For a wall mounting application when a standard 31/2" return is needed. Return: 31/2"-41/2"







Zinc 94129061

Satin Nickel 1856973





Black 1857324

Double Wall Bracket

To create a layered look with a decorative Estate[™] Rod over an Architrac[™] traverse rod. Return: 6"





94125025

Anodized 94125090

Double Rod Bracket

To create a layered look with a decorative Estate™ Rod over a basic drapery hardware rod. Top Return: 6" Bottom Return: 3¹/₂"-4¹/₂"





Black 71132006





Satin Brass 71132110



Antique Brass 71132062



BUCKINGHAM[®] redefining luxury

DESIGNER METALS[™] inspiring brilliance

WOOD TRENDS[™] renewing traditions

WROUGHT IRON forging artistry

RENAISSANCE[™] awakening perfection

ARCHITRAC[®] practical precision

ESTATE[™] innovating comfort

KDH20-700